
### **Teach Your Teen to Drive: The Essential Guide** for Parents

This comprehensive guide will provide you with everything you need to know about teaching your teen to drive, from choosing a driving school to preparing your teen for their first solo drive.

The first step in teaching your teen to drive is to choose a driving school. There are many different driving schools to choose from, so it's important to do your research and find one that is reputable and has a good safety record.

Here are some factors to consider when choosing a driving school:



#### Teach Your Teen to Drive - The Essential Guide for

Parents by Jim Saccomano

★ ★ ★ ★ ★ 5 out of 5

Language : English File size : 2466 KB Text-to-Speech : Enabled Screen Reader : Supported Enhanced typesetting: Enabled Word Wise : Enabled Print length : 42 pages : Enabled Lending



Reputation: Ask your friends, family, and neighbors for recommendations. You can also read online reviews to get an idea of what other people have thought of the driving school.

- Safety record: The driving school should have a good safety record. You can check the school's website or contact the state's Department of Motor Vehicles (DMV) to find out if the school has had any accidents or violations.
- Curriculum: The driving school should have a comprehensive curriculum that covers all aspects of driving, from basic maneuvers to defensive driving techniques.
- Cost: The cost of driving school can vary depending on the school and the package you choose. Be sure to get a quote from several schools before making a decision.

Once you've chosen a driving school, you'll need to enroll your teen and schedule their driving lessons. Most driving schools offer a variety of lesson packages, so you can choose the one that best fits your teen's needs.

Once your teen has completed their driving lessons, they'll be ready to take their first solo drive. This is a big milestone, and it's important to make sure your teen is prepared.

Here are some tips for preparing your teen for their first solo drive:

- Talk to your teen about the dangers of driving. Make sure your teen understands the risks involved in driving, and that they need to be responsible and careful behind the wheel.
- Set clear rules and expectations. Let your teen know what your expectations are for their driving behavior. This includes things like obeying the speed limit, not texting while driving, and not driving under the influence of drugs or alcohol.

- Practice driving with your teen. Before your teen takes their first solo drive, practice driving with them in a variety of conditions. This will help them gain experience and confidence behind the wheel.
- Be patient and supportive. Teaching your teen to drive takes time and patience. Be supportive of your teen, and don't get discouraged if they make mistakes.

In addition to teaching your teen the basics of driving, it's also important to teach them defensive driving techniques. Defensive driving is a set of skills and behaviors that can help drivers avoid accidents.


Here are some defensive driving techniques that you can teach your teen:

- Be aware of your surroundings. Pay attention to other vehicles, pedestrians, and cyclists.
- Anticipate hazards. Look ahead and anticipate potential hazards, such as stopped cars, pedestrians, or construction zones.
- Brake early and smoothly. When you see a hazard, brake early and smoothly to avoid skidding or losing control of your vehicle.
- Turn defensively. When you turn, always signal your intention and check your blind spots for other vehicles.
- Be prepared to yield. Don't be afraid to yield to other vehicles, even if you have the right of way.

Teaching your teen defensive driving techniques can help them avoid accidents and stay safe on the road.

Teaching your teen to drive is a big responsibility, but it's also a rewarding one. By following the tips in this guide, you can help your teen become a safe and responsible driver.

Remember, patience and support are key. Be patient with your teen as they learn to drive, and offer them plenty of support and encouragement. With your guidance, your teen can become a safe and confident driver who is prepared for the road ahead.



#### **Teach Your Teen to Drive - The Essential Guide for**

Parents by Jim Saccomano

5 out of 5

Language : English

File size : 2466 KB

Text-to-Speech : Enabled

Screen Reader : Supported

Enhanced typesetting : Enabled


Word Wise : Enabled

Print length : 42 pages

Lending




: Enabled



# Delve into the Comprehensive World of Cartridges: A Comprehensive Review of Cartridges of the World 16th Edition

In the realm of firearms, cartridges stand as the linchpins of operation, propelling projectiles towards their targets with precision and power. Cartridges of the World, a...



## Tales From The San Francisco 49ers Sideline: A Look Inside The Team's Inner Sanctum

The San Francisco 49ers are one of the most iconic franchises in the NFL. With five Super Bowl victories, the team has a rich history and tradition that is unmatched by many...